

Pin Type - 11.5 x 4.6 x 2.2mm

• Features

Low cost & wide applications

Tight tolerance and Stability

RoHS compliant

General Specification

Туре	HC-498 - H2.2
Frequency Range	3.200MHz to 90.000MHz
Frequency Tolerance at 25 °C	\pm 10ppm to \pm 100ppm *
Frequency Stability	\pm 10ppm to \pm 100ppm *
Operating Temperature	-10°C to +60°C *
Load Capacitance	6pF to 32pF / Series
Shunt Capacitance	7pF max *
Storage Temperature	-40°C to +85°C *
Drive Level	100µW *
Aging	\pm 5ppm max first year *

* Can be changed according to Customer's requirement.

• Drive Level Codes (µW)

A = 100	B = 200	D = 50	E = 300	G = 500	I = 10

• Load Capacitance Codes

12pF = A	12.5pF = B	14pF = C	16pF = D	17pF = E	18pF = F
20 pF = G	25pF = H	30pF= I	32 pF = J	33 pF = K	Series = L
13pF = M	27 pF = N	$50 \mathrm{pF} = \mathrm{O}$	10 pF = P	15 pF = Q	22pF = R
15.8 pF = S	8.5pF = T	8.2pF = U	$40 \mathrm{pF} = \mathrm{V}$	9pF = W	11pF = X
13.8pF = Y	19.6pF = Z	6pF = a	7pF = d	8pF = e	19pF = f

• Operating Temperature Codes (°C)

	-			-	-
A = -10 to $+60$	B = -20 to $+70$	C = -10 to $+70$	I = -40 to +85	X = -30 to $+80$	W = -10 to $+50$

• Frequency Tolerance & Frequency Stability Codes (ppm)

$\mathbf{P} = \pm 10$	$S = \pm 20$	$T = \pm 30$	$U = \pm 50$	$V = \pm 100$	$W = \pm 5$
-----------------------	--------------	--------------	--------------	---------------	-------------

Pls contact us for the parameters you could not find in these tables.

Quartz Crystal - HC-49S - H2.2

• Frequency Stability vs. Operating Temperature

	<u>+</u> 10ppm	<u>+</u> 20ppm	<u>+</u> 30ppm	<u>+</u> 50ppm	<u>+</u> 100ppm
-10°C-+60°C	\odot	\odot	•	\odot	\odot
-10°C-+70°C	\odot	\odot	•	\odot	\odot
-20°C-+70°C	\odot	\odot	•	•	\odot
-40°C-+85°C			\odot	•	\odot

 \odot Available • Standard

• ESR (Series Resistance Rs) vs Standard Frequency, Vibration Mode & Codes

Frequency Range	ESR Max	Code	Vibration Mode	Code
(MHz)	(Ω)			
3.200 - 3.579	250	а	AT Fund	А
3.580 - 4.000	150	1	AT Fund	А
4.001 - 5.000	120	2	AT Fund	А
5.001 - 6.000	100	0	AT Fund	А
6.001 - 7.000	80	2	AT Fund	А
7.001 - 8.000	60	4	AT Fund	А
8.001 - 9.999	60	1	AT Fund	А
10.000 - 13.999	50	2	AT Fund	А
14.000 - 35.328	40	4	AT Fund	А
24.000 - 34.999	100	b	3rd OT	a3
35.000 - 90.000	80	0	3rd OT	a3

Remark: ESR can be adjusted to other frequencies than typical mentioned. In such case, please approach Company for verification.

• Marking

Frequency + N (Company brand: Newstal) + Date code (Year Code + Month Code)

Year Code:

2012	2013	2014	2015	2016	2017	2018	2019	2020	2021	2022	2023
12	13	14	15	16	17	18	19	20	21	22	23

Month Code:

Jan	Feb	March	April	May	June	July	Aug	Sept	Oct	Nov	Dec
А	В	С	D	Е	F	G	Н	Ι	J	K	L

For Example: 8.000N16I

NEWXTAL - New Crystal Website: www.newxtal.com Email: sales@newxtal.com

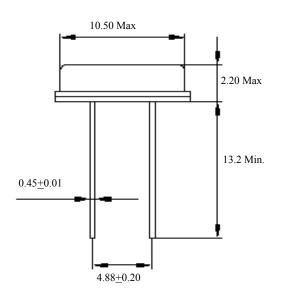
Quartz Crystal - HC-49S - H2.2

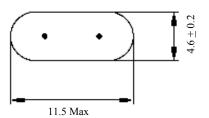
Ordering Information

Drive Level	Load Capacitance	Operating Temperature	Frequency Tolerance	Frequency Stability	ESR	Туре	Vibration Mode	Frequency	Lead-free	Packing
(µW)	(pF)	(°C)	(ppm)	(ppm)	(Ω)			(MHz)		
	See Tables						See Table	xx.xxxM	LF	Blank=bulk
100	20	-10 to +60	<u>+</u> 30	<u>+</u> 30	60		AT Fund		Lead-free	
A	G	A	Т	Т	4	Е	A		LF	

For Example: AGATT4EA-8.000MLF

• Dimensions



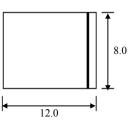


in mm

Quartz Crystal - HC-49S - H2.2

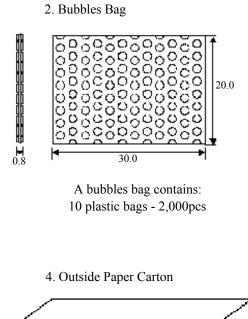
Bulk Packing Specification

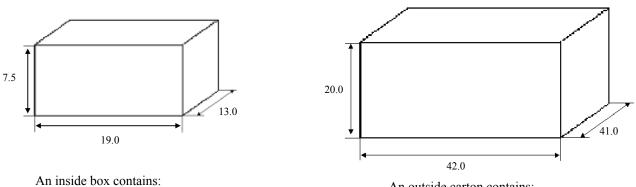
1. Plastic Bag:



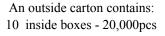
A plastic bag contains: 200pcs

3. Inside Paper Box





1 bubbles bag - 2,000pcs



in cm

• Wave Soldering Profile

